

							n	
TABLE "A" RAFTER SPANS (DOUGLAS FIR #2 OR BETTER)			TABLE "B" HEADER SIZE & SPANS (DOUGLAS FIR #2 OR BETTER)			TABLE "C" FOOTING SIZE	TABLE "D" LEDGER BOLTING A	
SIZE	SPACING	SPAN	RAFTER	HEADER		BASED ON 1000 P.S.F. SOIL BEARING	ALL LAG BOLTS	
			SPAN	SPAN	SIZE	PRESSURE.	PRE-DRILLED HOLES - (SEE NOTE 2)	
2 x 4	12" O.C. 16" O.C. 24" O.C. 32" O.C.	9'-10'' 8'-11'' 7'-8'' *6'-3''	UP TO 12'-0''	8'-0" MAX 10'-0" MAX 12'-0" MAX 14'-0" MAX	4 x 8 4 x 10	18" SQ. X 12" DEEP 18" SQ. X 12" DEEP 18" SQ. X 12" DEEP 18" SQ. X 12" DEEP	1/2" DIA. X 5" LONG AT 16" O.C. STAGGERED	
2x6	12" O.C. 16" O.C. 24" O.C. 32" O.C.	15' - 4'' 13' - 9'' 11' - 3'' *9' - 7''	12'-1" TO 20'-0"	8'-0" MAX 10'-0" MAX 12'-0" MAX 14'-0" MAX	4 x 10 4 x 12	24" SQ. X 12" DEEP 24" SQ. X 12" DEEP 24" SQ. X 12" DEEP 24" SQ. X 12" DEEP	(2) 3/8" DIA X 5" LONG AT 16" O.C.	
2x8	12" O.C. 16" O.C. 24" O.C. 32" O.C.	20'-0" 18'-2" 14'-10" *12'-8"	MEMBE	K MEMBERS M. R.		JBSTITUTED FOR ONE 4X F		

- 2. LAG BOLTS MUST FULLY ENGAGE A WOOD STUD OR RIM JOIST AND BE PROVIDED WITH APPROPRIATE WASHERS. LAG BOLTS SHALL BE LOCATED A MINIMUM OF 1-1/2" FROM THE TOP OR BOTTOM OF THE LEDGER.
- 3. NOT DESIGNED TO BE ENCLOSED ADDITIONAL ENGINEERING ANALYSIS WILL BE REQUIRED IF ENCLOSED.
- 4. SEE PAGE 2 OF 2 FOR CONSTRUCTION DETAILS.
- 5. ARTIFICIAL LIGHTING IS REQUIRED IN ROOMS THAT HAVE WINDOW OPENINGS INTO THE COVERED PATIO AREA IF THE TOTAL WINDOW AREA IN THAT ROOM IS LESS THAN 10% OF THE FLOOR AREA OF THE ROOM OR 20 SQUARE FEET, WHICHEVER IS GREATER.

DISCLAIMER:

2 x 10

4 x 4

4 x 6

4 x 8

12" O.C

16" O.C.

24'' O.C.

32" O.C.

24'' O.C.

32" O.C.

48'' O.C.

24" O.C.

32" O.C.

48" O.C.

24" O.C.

20' - 0"

20' - 0"

18' - 11''

*16'-2"

10'-0"

*9'-3"

*7'-8"

15' - 11"

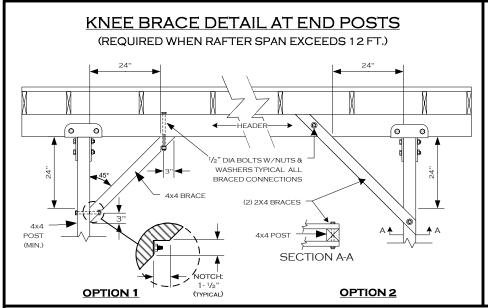
<u>*13'-9"</u>

*11'-<u>3"</u>

20'-0"

ALTERNATE PATIO DESIGNS MAY BE POSSIBLE WHEN PROVIDED WITH AN ENGINEERED ANALYSIS. USE OF THIS CONVENTIONAL STANDARD DESIGN IS AT THE USER'S RISK AND CARRIES NO IMPLIED OR INFERRED GUARANTEE AGAINST FAILURE OR DEFECTS.

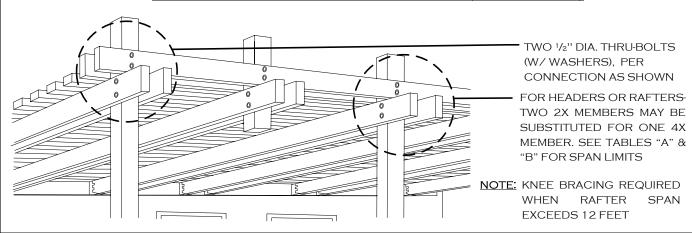
32" O.C. *18' - 2"	WESTERN RIVE	RSIDE COUNTY CODE UNIFORMITY PROGRAM			
* THIS SPACING AND SPAN	OF REDIGIOUS	City of Redlands Building and Safety			
IS FOR LATTICE PATIO COVERINGS ONLY.	FOLINOCO 1881	Patio Cover Standard			
	Phone: (909) 798-7536	35 Cajon St Suite 20			
		1/1/2008 🛕	PatioStd2008.vsd	PAGE 1 OF 2	



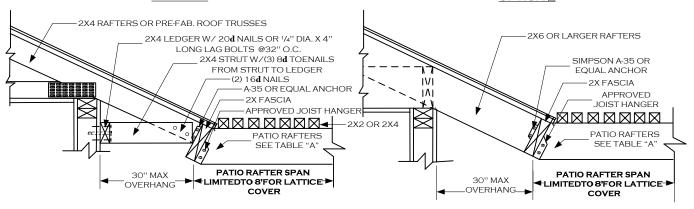
LEDGER ATTACHMENT **DETAIL EXISTING** EDGE NAIL PLYWOOD AT 6' LAG BOLTS (SEE TABLE D) O.C. AT LEDGER **EXISTING** STUDS RAFTER APPROVED JOIST 2x LEDGER HANGER NOTES: 1. USE A CONTINUOUS 2X LEDGER - SAME DEPTH AS RAFTER OR LARGER

2. SEE TABLE "D" FOR BOLTING REQUIREMENTS

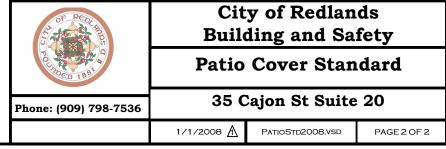
INVERTED HEADER DESIGN OPTION (LATTICE ONLY)



2X FASCIA (OVERHANG) ATTACHMENT – LATTICE ONLY OPTION 1 OPTION 2



NOTE: VERIFY STRUCTURAL SOUNDNESS OF ROOF RAFTERS FOR DECAY OR TERMITE DAMAGE, AND REPLACE WITH LIKE MATERIALS AS NEEDED, AFTER CONSULTATION WITH THE BUILDING DEPARTMENT.



WESTERN RIVERSIDE COUNTY CODE UNIFORMITY PROGRAM