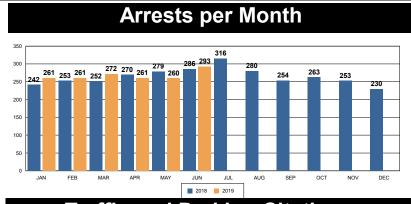
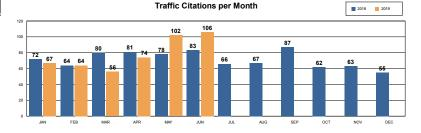
REDLANDS PD JUNE 2019 DASHBOARD

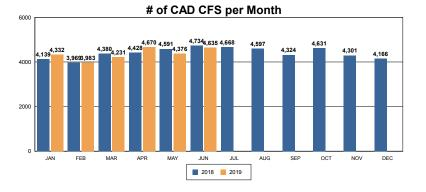
PART 1 CRIMES	May	Jun	% Change	Prior YTD	Current YTD	%Change	RPD YTD	SBSD YTD
Homicide	0	0	N/C	3	0	-100.00	0	0
Rape	5	1	-80%	32	24	-25.00	24	0
Robbery	12	7	-41%	49	43	-12.24	39	4
Agg Assault	12	10	-16%	60	64	6.67	58	6
VIOLENT CRIME TOTALS:	29	18	-37.93	144	131	-9.03%	121	10
Burglary - Residential	14	11	-21%	79	76	-4%	76	0
Burglary - Comm	12	8	-33%	92	83	-10%	73	10
Burglary - Vehicle	32	26	-19%	316	175	-45%	134	41
Auto Theft	14	25	79%	168	142	-15%	131	11
Larceny/Theft	124	128	3%	807	748	-7%	641	107
PROPERTY CRIME TOTALS:	196	198	1.02%	1462	1224	-16.28%	1055	169
OVERALL TOTALS:	225	216	-4.00%	1606	1355	-15.63%	1176	179





Parking





Print Time: